



None of the securities referred to herein have been or will be registered under the United States Securities Act of 1933, as amended (the "Securities Act"), or the securities laws of any state or other jurisdiction in the United States, and may not be offered, pledged, sold, delivered or otherwise transferred, directly or indirectly, except pursuant to an exemption from, or in a transaction not subject to, the registration requirements of the Securities Act and in compliance with applicable other securities laws. There will not be any public offering of any of the securities in the United States.

In the United Kingdom, this presentation is directed only at, and communicated only to, persons who are qualified investors within the meaning of article 2(e) of the Prospectus Regulation (2017/1129) of the European Parliament and of the Council of 14 June 2017 as it forms part of domestic law in the United Kingdom by virtue of the European Union (Withdrawal) Act 2018 who are (i) persons who fall within the definition of "investment professional" in article 19(5) of the Financial Services and Markets Act 2000 (Financial Promotion) Order 2005, as amended (the "Order"), or (ii) persons who fall within article 49(2)(a) to (d) of the Order, or (iii) persons to whom it may otherwise be lawfully communicated (all such persons referred to in (i), (ii) and (iii) above together being referred to as "Relevant Persons"). This presentation must not be acted on or relied on by persons in the UK who are not Relevant Persons.

This presentation and the information herein is not for publication, release or distribution, in whole or in part, directly or indirectly, in or into the United States, the United Kingdom, Australia, Japan, Canada, New Zealand, South Africa, Switzerland or any other state or jurisdiction in which publication, release or distribution would be unlawful or where such action would require additional prospectuses, filings or other measures in addition to those required under Swedish law.

The presentation is for informational purposes only and does not constitute an offer to sell or issue, or the solicitation of an offer to buy or acquire, or subscribe for, any of the securities mentioned herein (collectively, the "Securities") or any other financial instruments in Castellum Aktiebolag. Any offer in respect of any of the Securities will only be made through the prospectus that Castellum Aktiebolag expects to publish in due course. Offers will not be made to, and application forms will not be approved from, subscribers (including shareholders), or persons acting on behalf of subscribers, in any jurisdiction where applications for such subscription would contravene applicable laws or regulations, or would require additional prospectuses, filings, or other measures in addition to those required under Swedish law. Measures in violation of the restrictions may constitute a breach of relevant securities laws.

This presentation contains forward-looking statements that reflect Castellum Aktiebolag's current view of future events as well as financial and operational development. Words such as "intend", "assess", "expect", "may", "plan", "estimate" and other expressions involving indications or predictions regarding future development or trends, not based on historical facts, identify forward-looking statements and reflect Castellum Aktiebolag's beliefs and expectations and involve a number of risks, uncertainties and assumptions which could cause actual events and performance to differ materially from any expected future events or performance expressed or implied by the forward-looking statement. The information contained in this presentation is subject to change without notice and, except as required by applicable law, Castellum Aktiebolag does not assume any responsibility or obligation to update publicly or review any of the forward-looking statements contained in it and nor does it intend to. You should not place undue reliance on forward-looking statements, which speak only as of the date of this presentation. As a result of these risks, uncertainties and assumptions, you should not place undue reliance on these forward-looking statements as a prediction of actual future events or otherwise.

This presentation does not constitute an investment recommendation. The price and value of securities and any income from them can go down as well as up and you could lose your entire investment. Past performance is not a guide to future performance. Information in this presentation cannot be relied upon as a guide to future performance.

The securities mentioned in this presentation have not been registered and will not be registered under any applicable securities law in Australia, Japan, Canada, New Zealand, South Africa or Switzerland and may, with certain exceptions, not be offered or sold within, or on behalf of a person or for the benefit of a person who is registered in, these countries. The Company has not made an offer to the public in to subscribe for or acquire the securities mentioned in this presentation other than in Sweden.

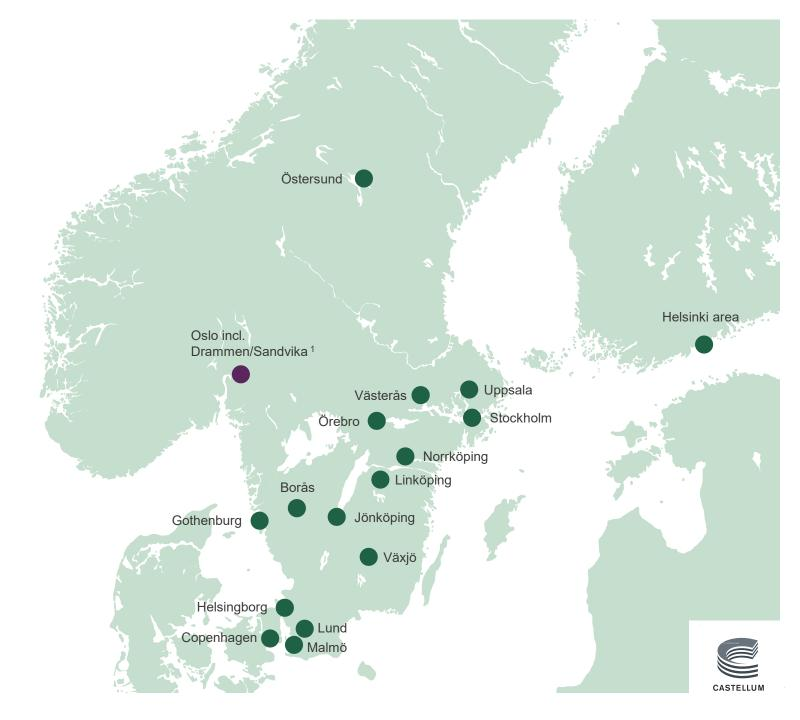
In the EEA Member States, with the exception of Sweden, (each such EEA Member State, a "Relevant State"), this presentation and the information contained herein are intended only for and directed to qualified investors as defined in Article 2 (e) of Regulation (EU) 2017/1129 of the European Parliament and of the Council of 14 June 2017 (the "Prospectus Regulation"). The securities mentioned in this presentation are not intended to be offered to the public in any Relevant State and are only available to qualified investors except in accordance with exceptions in the Prospectus Regulation. Persons in any Relevant State who are not qualified investors should not take any actions based on this presentation, nor rely on it.





Castellum in brief

- Property value SEK 174 Bn, including Entra¹
- 741 properties
- 5.6 million sq. m. lettable area
- 46% of sq. m. sustainability-certified properties
- Yearly contract value approximately SEK 10 Bn



¹ Exposure to the Norwegian market through the associated company Entra ASA

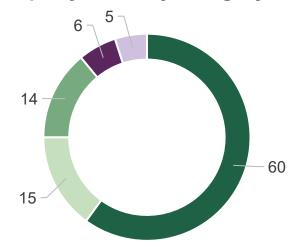
Castellum's tenants

A well-diversified customer base

Largest tenants	Rental value, SEK M	S&P rating ¹
AFRY Group	210	Not rated
The Swedish Police Authority	190	AAA
ABB	183	A-
The Swedish National Courts Administration	171	AAA
Handelsbanken	147	AA-
The Swedish Social Insurance Agency	104	AAA
The Swedish Migration Board	86	AAA
E.ON	86	BBB
Axis Communication	81	Not rated (A) ²
Region Stockholm	81	AAA
Rental value 10 largest tenants	1,339	
Total rental income (R12)	9,272	

¹ Country ratings for public sector tentant. ² Major shareholders rating.

Property value by category, %



Office

- Warehouse/light industry
- Public sector properties Retail



Projects and land

Long positive trend of net leasing

Net leasing, rolling 4 quarters SEK 84 M

NET LEASES 2013-Q1 2023, SEK M





Key figures – financing Q1 vs (Q4)

LTV

43.6 % (42.3)

ICR

3.4 (3.9)

Average effective rate

2.8% (2.6)

Credit rating

Baa3, Stable Outlook

Average debt maturity

3.2 years (3.1)

Average fixed interest rate

2.7 years (2.7)

Hedge ratio (>1y)

56% (57)

Share of unsecured assets

51% (52)



Largest ongoing projects

Property	Category	Location	Completed	Area, sq.m.	Rental value, SEK M	Occ.	Total inv., SEK M	Of which built up, SEK M	Remaining investment, SEK M
Backa 20:5	Р	Gothenburg	Q1 2025	9,000	40	100	490	45	445
Effekten 13	0	Västerås	Q3 2023	15,400	31	100	445	329	116
Tusenskönan 2	Р	Mölndal	Q3 2024	10,600	29	100	443	121	322
Götaland 9 ¹	Р	Jönköping	Q2 2023	9,200	23	100	323	283	40
Kungsängen Tibble 1:684	L	Stockholm	Q2 2023	15,200	20	48	301	215	86
Werket	0	Jönköping	Q1 2026	25,500	47	37	300	129	171
Åseby 1:5	O/I	Gothenburg	Q3 2023	14,800	21	100	283	218	65
Hornsberg 10	0	Stockholm	Q3 2023	8,700	32	82	268	172	96
Finnslätten 1 (part of)	O/I	Västerås	Q4 2024	21,000	28	39	250	143	107
Tistlarna 9	L	Malmö	Q1 2024	11,300	13	97	195	115	80
Borgarfjord 5	0	Stockholm	Q4 2024	9,300	28	45	182	130	52
Bollbro 15	Р	Helsingborg	Q3 2023	3,800	7	92	125	84	41
Total largest ongoing proj	Total largest ongoing projects 153,800			153,800	319	75	3,605	1,984	1,621

1. Sold, transfer not concluded

Category: O=Office, P=Public sector property, L=Logistics, I=Industry

Rental values of SEK 280 M to be completed in 2023 (excl. sold but not

vacated project)

Avarage lease duration in ongoing projects

>11 years





Rental value

SEK 168 M of

SEK 280 M in total



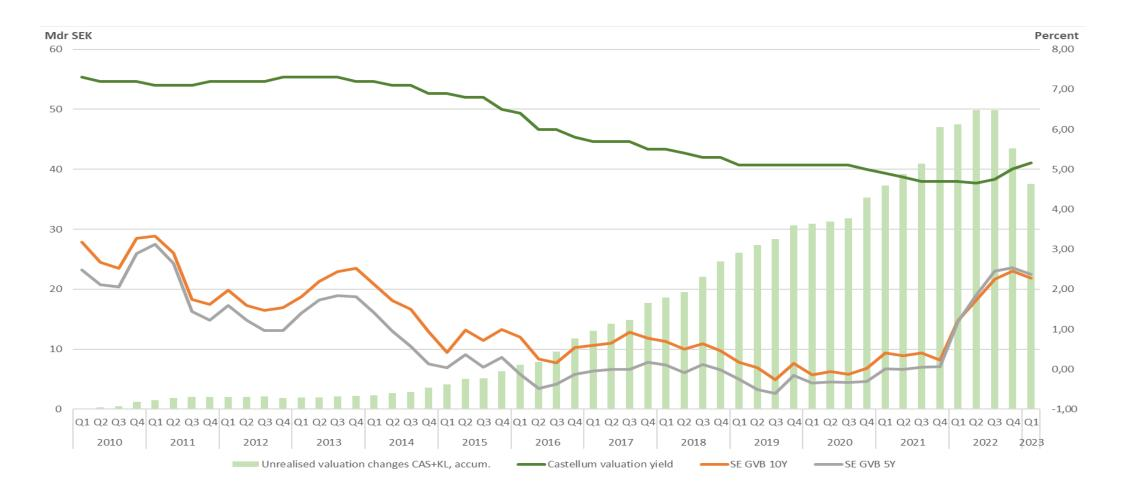








Property values







12% (6)
of the electricity use
from own solar installations

5% (+2)
lower energy consumption,
like-for-like

80 (66) solar installations installed **46%** of sq. m. sustainabilitycertified properties

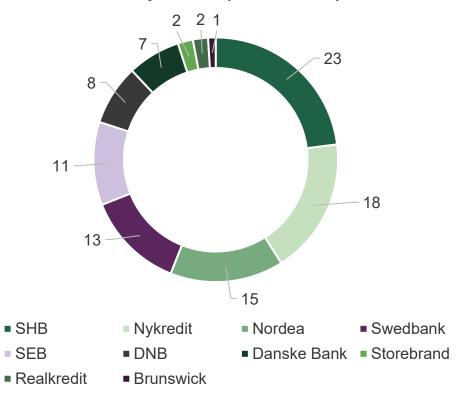
Financing

Average cost of debt

Instrument	Outstanding debt	Average interest ¹
Bank loans	33,868	1.9%
Bonds	43,012	1.4%
Commercial paper	1,050	0.1%
Interest rate swaps		-0.9%
Cross currency interest rate swaps		0.3%
Unutilized credit commitments		0.0%
Total	77,930	2.8%

¹ Part of average interest in relation to totalt outstanding debt.

Bank exposure (incl. RCFs)

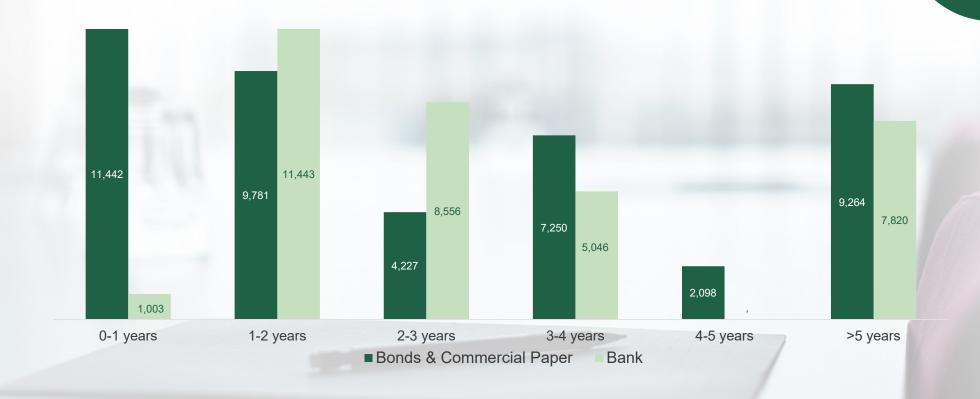




Debt maturity structure

31 MARCH 2023

SEK 14.2 Bn in cash and unutilised credit facilities





Rights issue 2023




The AGM resolved authority for the Board of Directors to resolve on a rights issue of approx. SEK 10 Bn











Outlook

- Focus on core business, especially leasing and customer relations
- Rights issue of approximately SEK 10
 Bn to be completed in Q2
- Improved financial position through rights issue and deleverage
- Adapting to new macro environment,
 e.g. net sellers of assets in 2023





Thank you!

Contact:

joacim.sjoberg@castellum.se jens.andersson@castellum.se





Appendix



Condensed consolidated statement of comprehensive income

SEK M	Jan-Mar 2023	Jan–Mar 2022	LTM, April 2022-March 2023	Jan-Dec 2022
Rental income	2,167	2,043	8,011	7,803
Service income	236	100	1,012	960
Coworking income	67	50	249	232
Income	2,470	2,193	9,272	8,995
Operating costs	-506	-407	-1,589	-1,490
Maintenance expenses	-74	-52	-308	-286
Property tax	-149	-129	-600	-580
Coworking expenses	-72	-65	-287	-280
Lettings and property administration expenses	-133	-135	-520	-522
Net operating income	1,536	1,405	5,968	5,837
Central administrative expenses	-70	-67	-273	-270
Acquisition costs	_	-2	-5	-7
Income from associated companies	-17	938	-1,328	-373
Net financial items				
Net interest costs	-568	-314	-1,785	-1,531
Letting cost/Site leasehold fee	-17	-17	-77	-76
Income including associated companies	864	1,943	2,500	3,580
of which income from property management ¹	1,014	1,151	4,371	4,510
Changes in value				
Properties	-5,968	442	-9,947	-3,537
Financial holdings	_	171	-228	-57
Change in goodwill	-131	-151	-420	-440
Derivatives	-87	1,366	1,237	2,690
Income before tax	-5,322	3,771	-6,858	2,236
Current tax	-25	-97	57	-15
Deferred tax	993	-62	583	-472
Net income for the period	-4,354	3,612	-6,218	1,749
Other comprehensive income				
Items that can be reclassified to net income for the period				
Translation difference of currencies, etc.	-495	<u>863</u>	-828	530
Change in values on derivatives, currency hedge	534	-513	353	-694
Comprehensive income for the period	-4,315	3,962	-6,693	1,585
Average number of shares, thousand	328,401	338,434	328,401	330,854
Earnings, SEK/share	-13.26	10.67	-18.93	5.29

Condensed consolidated balance sheet

SEK M	31 Mar 2023	31 Mar 2022	31 Dec 2022
ASSETS			
Investment properties	148,214	152,666	153,563
Goodwill	4,839	5,392	4,969
Leases, right-of-use	1,557	1,800	1,591
Associated companies	12,493	15,334	13,286
Derivatives	3,475	1,569	3,215
Other fixed assets	308	496	312
Other receivables	1,952	2,186	1,937
Cash and cash equivalents	1,757	1,505	858
Total assets	174,595	180, 947	179,731
EQUITY AND LIABILITIES			
Equity	74,319	81,845	78,983
Deferred tax liability	16,690	17,449	17,754
Other provisions	21	34	28
Derivatives	360	456	468
Interest-bearing liabilities	77,930	73,088	76,849
Lease liability	1,557	1,800	1,591
Non-interest bearing liabilities	3,716	6,277	4,058
Total equity and liabilities	174,595	180,947	179,731

